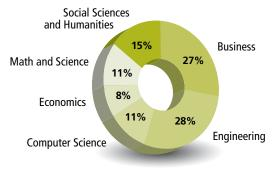
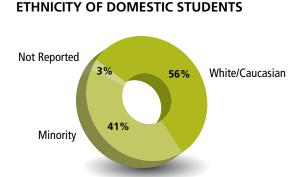
Evening MBA Class Profile

STUDENT PROFILE: CLASS OF 2	015
Entering class size	102
Average age	30
Range of ages	24-45
Average years of work experience	6
Range of years of work experience	1-38
Average GMAT	638
Average undergraduate GPA	3.33
Men	80%
Women	20%
Domestic Students	91%
International Students	9%

UNDERGRADUATE MAJORS

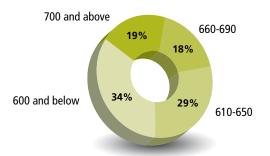







Think differently. Make a difference. It's the Washington Way.

CLASS OF 2015 GMAT RANGE





STUDENT SURVEY RESULTS EVENING	2015
Married	45%
Partner/Significant Other	29%
Children	12%
Average number of children	1.66
Applied only to UW Foster Evening MBA	70%
Applied to other MBA Programs	30%
How many miles do you commute to campus?	
0-1 mile	5%
1-5 miles	35%
6-10 miles	19%
11-15 miles	12%
12-20 miles	16%
20+ miles	13%
Commute across the I-90/520 bridge	34%
Financial sponsorship by employer (partial or full)	69%
Are you using financial aid to support education?	35%
Management role before MBA?	33%
Average years of management experience	3.41



FOR ADMISSION INFORMATION CONTACT

MBA PROGRAM OFFICE MICHAEL G. FOSTER SCHOOL OF BUSINESS UNIVERSITY OF WASHINGTON

334 Business Hall Box 353223 Seattle, WA 98195-3223

PHONE: 206.543.4661 TOLL-FREE: 1.866.778.9622 FAX: 206.616.7351 EMAIL: mba@uw.edu WEB: foster.washington.edu/evemba

